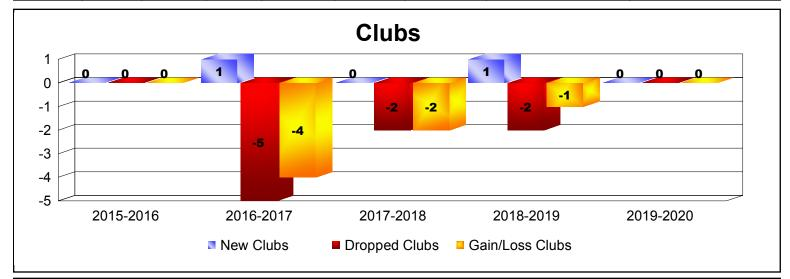
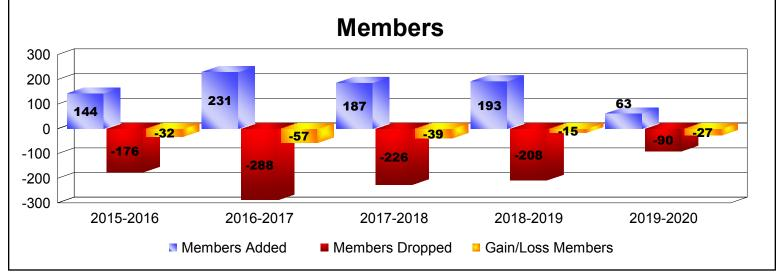
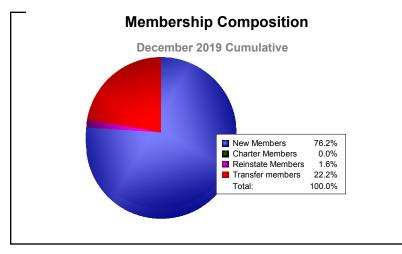
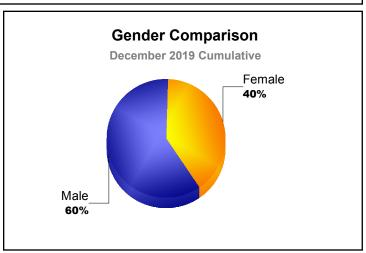
District 201N3 As of December 2019 Cumulative

Year	New Clubs	Dropped Clubs	Gain/ Loss Clubs	New Members	Charter Members	Reinstate Members	Transfer Members	Total Member Added	Total Members Dropped	Gain/ Loss Members
2015-2016	0	0	0	116	1	10	17	144	-176	-32
2016-2017	1	-5	-4	123	50	11	47	231	-288	-57
2017-2018	0	-2	-2	152	9	8	18	187	-226	-39
2018-2019	1	-2	-1	139	24	5	25	193	-208	-15
2019-2020	0	0	0	48	0	1	14	63	-90	-27
Average	0	-2	-1	116	17	7	24	164	-198	-34









MBR0065 Page 1 of 1 1/6/2020 4:32:49AM